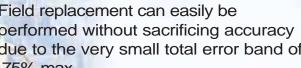
High Stability Stainless Steel Pressure Transducer

The UltraStable 600 from Schaevitz Sensors, a division of Measurement Specialties, incorporates an ultra-rugged IP 67 rated housing. All wetted parts are constructed of 316L stainless steel, providing media isolation and no internal "O" rings.

The UltraStable 600 also offers a wide selection of standard pressure ranges and electrical outputs. The unit's high stability rating is provided by IC Sensors' solid state UltraStable technology, which provides stability over a wide temperature range. The modular design is adaptable to an infinite number of port variations, and standard outputs include .5V to 4.5V ratiometric, 0V to 5V, 1V to 5V, 0V to 10V, regulated and 4 to 20mA current loop.

The UltraStable's small size vs. high performance enables the miniaturization of high accuracy pressure and vacuum systems. The unit's new low-pressure ranges add sensitivity that has previously been unavailable in transducers of this size. The competitive price, coupled with its high accuracy, may make the UltraStable 600 the best choice for your application.

Field replacement can easily be performed without sacrificing accuracy due to the very small total error band of .75% max.





♦ 0.75% TEB (Total Error Band) with .5% TEB available as an option

<u>CHAEVITZ</u>

- 0.1% Accuracy typically
- ◆ -50 to 125° C Operating Temperature
- 100% stainless steel isolation. Small size
- Wide variety of pressure ranges and electrical outputs
- Broad assortment of standard connectors and ports
- UltraStable sensing technology
- CE versions available
- Custom verisons available
- Ranges starting from 15 psi FS
- High field Interchangeability

Applications

- Refrigeration and HVAC controls
- Process control
- Marine systems
- Tank level
- Industrial machinery
- Calibration equipment



www.msiusa.com 04/02



Static Performance Specifications

Units	Amplified R 0.5 - 4.5		Ampli 0-5 V, 1-5 V,		Amplifie 4 to 20 mA , to		Notes
11/6	Min. Tyr	o. Max.	Min. Ty	р. Мах.	Min. Tyr	o. Max.	
Supply voltage V	4.75 5	5.25	8	30	10	30	1
Supply Current mA	2.5 3	3.5	2.5 3	3.5	20		
Min load impedance	100 K	ohm	100 K	ohm			
Max load impedance					RL=50* (V	supply-10)	
Accuracy %FS	-0.1	+0.1	-0.1	+0.1	-0.1	+0.1	3, 4
Offset %FS	-0.5	+0.5	-0.5	+0.5	-0.5	+0.5	2
Span %FS	-0.5	+0.5	-0.5	+0.5	-0.5	+0.5	2
Long Term							
stability %FS/year	0.1		0.1		0.1		
Response time ms	1.0		1.0		1.0		
Isolation							
Resistance M ohm	50		50		50		5

1) Supply voltage must be 12 V for units with 10 V out.

4) Over temp range -20 to +85° C

2) Room temperature calibration.

5) @ 50 V DC

3) Combined BFSL, hysteresis and repeatability (Per ISA S37.2) .25% for 1Kpsi and above

Environmental Performance

1	Specification	Min.	Тур.	Max.	Notes
74	Total error band -20 to +85° C,				
	-7 to 185° F	-0.75 %FS	0.50 %FS	+0.75 %FS	1, 3, 4
	Operating temperature range	-50°C		125℃	
	The state of the s	-58°F		257º F	2,3
	Storage temperature range	-50°C		125℃	
	11.7	-58ºF		257º F	2

- 1) With reference to 25 °C, (77 °F)
- 2) Standard 105° C max. for cable version

- 3) Lower ranges available consult factory
- 4) 0.5% max availability consult factory

Schaevitz® Sensors

Division of Measurement Specialties 1000 Lucas Way Hampton, VA 22666

1-800-745-8008

Phone: 757-766-1500 Downloaded from **Datasheet.su**





Mechanical Specifications

Specification	Value	Notes
Proof pressure	3x rated pressure	
Burst pressure	4x rated pressure or 20k psi	2
Vibration	20 G's rms @2kHz	
Shock	100G 11ms	
Pressure cycles	1 million cycles 0 to full scale	
Media compatibility	All materials compatible with 316 stainless steel	1
Environmental protection	IP 67 (Cable version)	

¹⁾Other materials available - consult factory

Ordering Information

US6 Output US6 X	Electrical Connection X - Connection	Specials XXXXX Specials	Port type X Port	Pressur - XXX	Pressure unit X Pressure Units	
Output				Pressure		
3=.5 to 4.5V ratio (1)	1=Cable 2 feet	For Non-Standard	2= 1/4-19 BSP	PSI Ranges	Bar Ranges	A = absolute
4= 1 to 5V	4 = Integral Packard	the standard num-	4= 7/16-20 UNF			G = gauge
6= 0 to 5V	5 = PTIH-10-6P	ber of "00000"	5=1/4-18 NPT		001B = 0 to 1 Bar	
7= 0 to 10V	(Bendix style)	changes to a higher	6= 1/8-27 NPT	015P = 0 to 15 psi	002B = 0 to 2 Bar	
8=4-20 mA	6 = GSSR 300 (9.4	value .i.e 1XXXX		030P = 0 to 30 psi	005B = 0 to 5 Bar	
AL STATE	mm) (Square			050P = 0 to 50psi	007B = 0 to 7 Bar	
X=Special output	Hirshman)	Special numbers	X= special port	100P =0 to 100psi	010B = 0 to 10 Bar	
	8 = PTIH-08-4P	starting with a "C"		300P = 0 to 300psi	020B = 0 to 20 Bar	
	(Bendix Style)	are CE rated		500P - 0 to 500psi	035B = 0 to 35 Bar	
	x = Special			01KP = 0 to 1Kpsi	070B = 0 to 70 Bar	
	Connection			03KP = 0 to 3Kpsi	200B = 0 to 200 Bar	
100	10			05KP = 0 to 5Kpsi	350B = 0 to 350 Bar	

Example:

US664-000005-100PG is an UltraStable 600 with 0 to 5V out, Packard Connector, nothing special, 1/4 NPT pressure port and 100 psi gage.
US681-C00002-005PG is an UltraStable 600 with 4-20 mA, 2-wire, output, 2 feet of cable, CE certified, 1/4 BSP male pressure port and 5 psi gage.

Schaevitz[®] Sensors

Division of Measurement Specialties 1000 Lucas Way

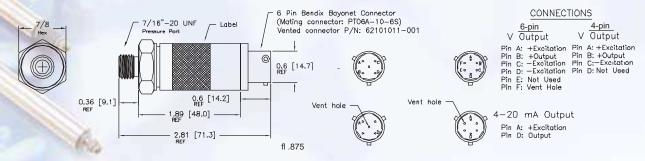
Hampton, VA 22666 1-800-745-8008

Phone: 757-766-1500

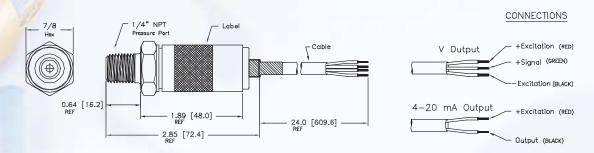
²⁾ Which ever is less, 10X burst available on some pressure ranges (consult factory)

¹⁾ For ratiometric output, span changes with input voltage (see supply voltage specifications)

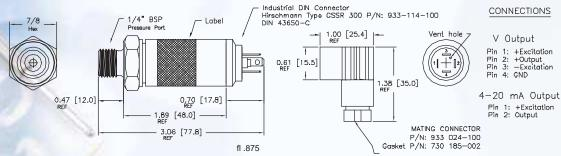




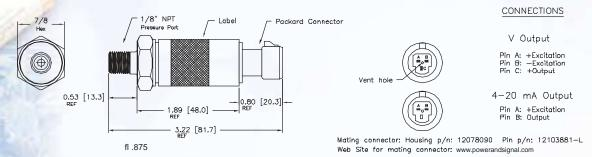
Vent through removed Pin F hole (under 1000 psi) Add 0.4" for CE EMI/RFI protection.



Vent through cable (under 1000 psi). Add 0.4" for CE EMI/RFI protection, max operating temperature for cable is 100°C.



Vent through hole in connector (under 1000 psi) Add 0.4" for CE EMI/RFI protection.



Vent through hole in connector (under 1000 psi) Add 0.4" for CE EMI/RFI protection. Note: Mating connector is available with 3 ft of cable PN (2001140).

Schaevitz[®] Sensors

Division of Measurement Specialties 1000 Lucas Way Hampton, VA 22666 1-800-745-8008

Phone: 757-766-1500

Downloaded from **Datasheet.su**

www.msiusa.com

