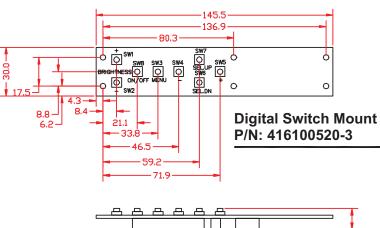
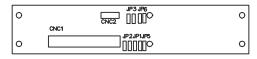


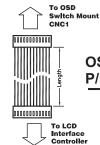
Kit 60110-3 OSD KIT











OSD cable P/N 420680260-3 (12 way) 150mm

Kit 60110-3 includes:

- 1) Digital OSD switch mount P/N 416100520-3 2) OSD cable,150mm P/N 420680260-3

NOTE:

- All dimensions are in mm
- Digital Switch Mount P/N 416100520-3 can operate under 12VDC/24VDC power input environment

CNC1 Pin Assignment Connector : JST B12B-XH-A		
pin #	description	
12	no connection	
11	OSD Select UP	
10	OSD Select Down	
9	OSD Plus/Right	
8	OSD Minus/Left	
7	OSD Menu	
6	Ground	
5	Backlight Brightness	
	VR pin B	
4	Backlight Brightness	
	VR pin WIP	
3	Backlight Brightness	
	-	
2	Power Switch B	
1	Power Switch A	

CNC2 Pin assignment Connector : Hirose DF13—9F	
pin #	description
9	Ground
8	Adjust Down/Decrease/Left
7	Adjust Up/Increase/Right
6	Select Down
5	Select Up
4	Ground
3	No connection
2	No connection
1	Power On/Off

Jumper setting:

JP1: SWAP DEC/INC SWITCH 1-2,3-4 closed : NORMAL 1-3,2-4 closed : SWAPPED

JP2: SWAP SEL UP/DN SWITCH 1-2,3-4 closed: NORMAL 1-3,2-4 closed: SWAPPED

JP3: SWAP BRIGHTNESS INC/DEC SWITCH

1-2,3-4 closed : NORMAL 1-3,2-4 closed : SWAPPED

JP5 : 1-2 closed : Disable On/Off power button control Open : Enable On/Off power button control(Default)

JP6: 1-2 closed: Default power on (JP5 set open) 3-4 closed: Defalt power off (JP5 set open)

Date: 22 SEPT 2010